

Moving Up 2021

A Guide to life at Poynton High School

INSPIRE

ACHIEVE



Welcome

Moving from primary to secondary school is known as transition. This move from Year 6 to Year 7 can be both exciting and yet a worry to new students and this year is even more difficult with us all looking after ourselves, our families and our community by staying at home.

We hope that this booklet will give you some general information about life at Poynton High School. We would like you to read through it and come up with some questions that you would like answered. Over the coming weeks we will put together a set of answers to these questions, from both staff and students, that we will share with everyone on our website

> Please use the following link to submit any questions: <u>PHS Transition Questions 2021</u>

In the booklet you will find details about;

- The School Day
- Timetables
- Your first day at school
- School Meals
- Our expectations of you
- Your expectations of us
- Uniform
- Extra Curricular Activities
- Frequently Asked Questions

We very much look forward to welcoming you for your first day of Poynton High School but in the meantime, look after yourselves and your family and keep in contact so we can make your transition to high school as easy and informative as possible.

h

Mr E Latch Director of Learning: Year 7 & Transition

Miss K Gyves

Student Welfare Leader: Year 7 & Transition

INSPIRE



The School Day

Outline

- You should arrive at school by 8:40am to be in your form room for 8:45am
- We use a 2 week timetable
- Each day is divided into 5 lessons plus registration, morning break and lunch
- Each lesson lasts for 60 minutes
- A bell indicates the start and finish of a lesson and break times

Morning		Afternoon		
8:45 - 9:00	Registration/Assemblies	12:20 - 1:20	Lesson 4	
9:00 - 10:00	Lesson1	1:20 - 2:00	Lunch (with Extra Curricular)	
10:00 - 11:00	Lesson 2	2:00 - 3:00	Lesson 5	
11:00 - 11:20	Break Time	3:00	School Day finishes	
11:20 - 12:20	Lesson 3	3:00 - 4:30	Extra Curricular Activities	

Assemblies

- Each week you will have one assembly during registration
- Week 1 is a Year Group assembly and Week 2 is a House assembly, on assembly days go straight to the main hall.

Houses

• Each form is put into a House where you can take part in a wide range of activities throughout the year for various trophies/rewards. You show your house colours by the colour of the school tie you wear.



INSPIRE

ACHIEVE

Timetable

Here is an example of a timetable for a year 7 student. The codes underneath the subject are the set names, the letters are the teachers and the number is the room for the lesson (there are over 80 in total)

	1Mon	1Tue	1Wed	1Thu	1Fri
1	Mathematics	Product Desi	Geography	PE	English
	7cd/Ma3	7cd/Pd4	7cd/Gg3	7cd/Pe5	7cd/En3
	ERL 13	RDE 51	HND 74	CLH	RSP 24
2	English	Science Dual	German	History	History
	7cd/En3	7cd/Sc3	7cd/De3	7cd/Hi3	7cd/Hi3
	CWI 26	CES 67	CG 38	LHI 75	LHI 75
3	Food and Nu	English	Art	Mathematics	German
	7cd/Fn4	7cd/En3	7cd/Ar4	7cd/Ma3	7cd/De3
	FMB 58	RSP 24	PG 80	JLB 10	CG 46
4	German	Mathematics	Science Dual	Religious Stu	Music
	7cd/De3	7cd/Ma3	7cd/Sc3	7cd/Rs3	7cd/Mu4
	EAM 48	JLB 10	PHA 63	SK 56	TW 05
5	Science Dual	PE	Mathematics	Computing	Tutorial
	7cd/Sc3	7cd/Pe5	7cd/Ma3	7cd/Co4	7cd/Tt3
	PHA 65	CLH	JLB 10	GHU 39	KRU 14

	2Mon	2Tue	2Wed	2Thu	2Fri
1	Mathematics	English	English	History	Food and Nu
	7cd/Ma3	7cd/En3	7cd/En3	7cd/Hi3	7cd/Fn4
	JLB 10	RSP 24	CWI 26	LHI 75	FMB 60
2	Religious Stu	Mathematics	Science Dual	English	PE
	7cd/Rs3	7cd/Ma3	7cd/Sc3	7cd/En3	7cd/Pe5
	SK 56	JLB 10	PHA 17	RSP 24	CLH
3	German	German	PE	Science Dual	Geography
	7cd/De3	7cd/De3	7cd/Pe5	7cd/Sc3	7cd/Gg3
	EAM 46	CG 33	CLH	CES 67	HND 74
4	Computing	Science Dual	Drama	Geography	Mathematics
	7cd/Co4	7cd/Sc3	7cd/Dr4	7cd/Gg3	7cd/Ma3
	GHU 39	CES 17	RSP 24	HND 74	ERL 12
5	English	Music	Mathematics	Art	English
	7cd/En3	7cd/Mu4	7cd/Ma3	7cd/Ar4	7cd/En3
	RSP 24	TW 05	JLB 10	EOA 79	CWI LIB

INSPIRE

ACHIEVE

First Day Monday 6th September

On your first day you will need the following equipment;

- Correct uniform
- Watch
- School bag big enough to fit a few A4 size books in
- **Pencil case** containing a black or blue pen (with spare), a red pen (for SMART marking), pencil, ruler, rubber, pencil sharpener, glue stick
- Scientific Calculator (Follow this link for some recommendations)
- Packed lunch (if required)
- Water bottle containing water



You should arrive between 8:30am and 8:40am and go to the Main Hall where you will be greeted by Staff to direct you where to go and what to do. For the first two hours Year 7 will be on their own in school before the rest of the school join at 11am.

Mr Dean (Headteacher) and Miss Holyland (Deputy Headteacher) will both speak to you all about life at secondary school. You will also meet your Director of Learning Mr Latch and Student Welfare Officer Miss Gyves

You will then meet your form tutor who will take you to your form room.

During the first morning you will be given the following things;

- Student notebook (for recording homework and general notes)
- Timetable
- Homelearning timetable (to be completed with your subject teachers)
- You will be allocated a locker (if you have requested to have one)
- Computer login details
- Google Classroom login details (all homelearning is set using Google Classroom)
- Lanyard and Fob (your fob will allow you to buy food from the restaurant)

During the morning you will complete an activity which tells your form tutor about your interests, strengths, talents, as well as your goals for Year 7.

You will be informed about lunch time arrangements for the first day as well as the rest of the week.

During the day you will have a tour of the school giving you the chance to see your classrooms for your afternoon lesson period 5 and your rooms for Tuesday's lessons and have certain places highlighted such as toilets etc.





School Meals

The restaurant operates a cashless catering system. Money can be added to your account from home and you can also add money to your account in school via a machine near the restaurant. A letter will be sent home about *ParentPay* before your first day.

We operate a 'Healthy Eating' policy with only 2 fried foods per week.

Breakfast and Break time Bar

This opens at 8:20am until 8:40am and again at 11.00am until 11:15am. They serve a range of snacks including toast, bacon/sausage baps, waffles, fruit and drinks.

Lunch Options

- You have two options for lunch, packed lunch or school meal.
- For the first week of school Year 7 students will leave period 4 early so that you become familiar with how the restaurant works and which queues are for which items etc.
- Packed lunches can be eaten in designated areas which you will be shown within your first day's tour around the school.

The following things are usually available;

- Pasta with sauce
- Pizza
- Salad
- Assorted sandwiches
- Baguettes
- Hot filled sandwiches
- Paninis

INSPIRE

- Jacket Potatoes with various fillings
- Hot meals including two homemade dishes each day (meat and vegetarian)
- Various deserts including Yoghurts, Fruit, Cakes etc.
- Various drinks including, Water, Juice, Milkshakes etc.

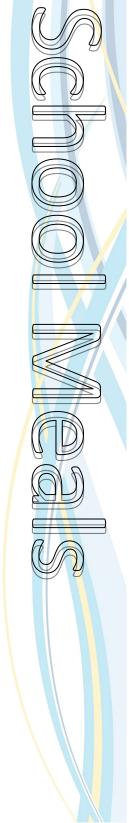
A typical two course main meal deal lunch should cost no more than £2.50. Drinks bought in the restaurant usually cost around £1.00. We encourage our students to bring a water bottle with them. Bottles can be filled in the restaurant using our cooled and filtered dispenser.





CELEBRATE





High Expectations

We expect the following things from you;

• Arrive on time

9

- Be polite and respectful
- Dress smartly and with pride
- Be prepared for the lesson
- Celebrate hard work and achievement
- Be responsible for your actions
- Follow all instructions
- Never give up
- Be book smart

Please Note:

Mobile phones are brought in to school at students own risk. They must not be seen or heard at any time whilst on the school site. Any mobile phones that are seen or heard will be confiscated and returned to parents (not students) after a minimum of 24 hours.

INSPIRE

ACHIEVE

Your Expectations

You can expect the following things from us;

- A safe and secure learning environment
- To support your learning
- To give you the opportunity to extend your learning
- The chance to show your strengths, gifts and talents
- To guide you on how to become an independent learner
- To provide out-of-hours learning activities and lunchtime clubs
- The chance to voice your opinions through the School Council about aspects of school life
- Pastoral and academic guidance from staff and older students
- Mutual respect and trust

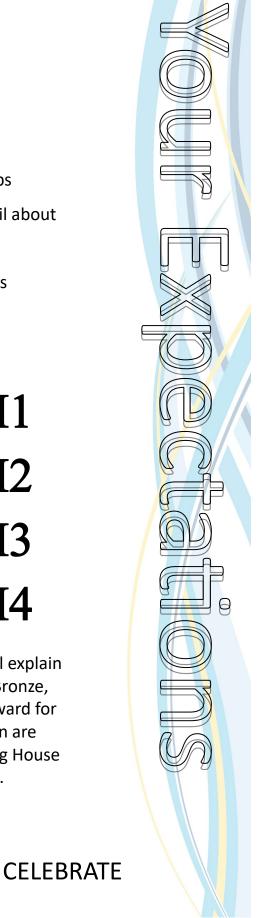
House Points

House Points are awarded to students for;

- Effort
- High quality work
- Consistence
- Good/improved behaviour
- Service to the school and its community

They are split into four levels of points H1, H2, H3, and H4. We will explain more in September. The House Points then lead to achieving the Bronze, Silver and Gold House Badges and finally lead to the Governors Award for the most dedicated students. The total of all the House Points then are added to the points gained by everyone in your House. The leading House each half term gets to have their House's flag fly above the school.

H1 H2 H3 H4



INSPIRE

<u>Uniform</u>

UIII	
DO WEAR	DO NOT WEAR
A navy blazer with the school badge on the top pocket	The blazer with the sleeves rolled up
A navy school badged skirt from PSU/Monkhouses, length 20 inches min	Any skirt that is not a school badged skirt
Code 3596 Banner or Charleston/ Henley	
Black tailored trousers worn to	Hipsters, jean-style, frayed,
the waist	clingy, Lycra, decorated or casual trousers
<i>Code 3832 Banner</i> A blue school style shirt for KS3	An open necked shirt
A white school style shirt for	A visible tee-shirt
KS4	An exposed midriff
Buttoned to the neck and	• An exposed midmi
tucked in. Short, ¾ sleeve or long sleeved	X
Plain black/flesh coloured tights	Patterned tights, coloured/
Plain black or white socks	patterned socks, trainer socks. Socks and tights
All Black shoes suitable for	Canvas/suede
school	"Slipper-style" shoes or shoes
(Leather/Leather look)	with the backs crushed so that they slip on and off
	High-heeled/Stilettos
	Ugg Boot style
	Trainer/pumps/sports style shoes
School clip on tie in house colours	Non clip on tie

INSPIRE

0

PE Uniform



PE Kit List:

Compulsory Sports Tee Shirt Shorts or Skort Socks Multisport Top (Boys) Optional ¼ zip top Leggings with PHS logo **Training Pants** Extra Info -Trainers (not pumps) -Studded footwear is required for Football and Rugby lessons -We recommend gum shields for Rugby -If your child wear glasses, it is recommended that they wear prescription 'sports glasses' for PE lessons



School Uniform can be purchased from the following suppliers;

Ann Taylor - P.S.U. of Poynton Ltd 01625 876 885 <u>www.psupoynton.co.uk</u>

PSU School Shop Opening Times (shop on PHS site by drama studio); Monday and Thursday lunchtimes and Tuesday night 7pm to 8:30pm Term time only, open summer holidays by arrangement Order online at www.phs.uniform4you.co.uk, password - Yewtree1

F R Monkhouse - The Shopping Centre, Cheadle Hulme0161 488 3410www.monkhouse.com

ACHIEVE

Extra Curricular

Outside of lessons we offer a wide range of activities. An example from the extra curricular timetable for 2019/20 is included here. This is just a sample of what PHS can provide for our students to enjoy. If you want to take part in something that is not on the list or try something completely new. Talk to your form tutor or Mr Latch and they will see if it is something we could set up for everyone to try.

PE Timetables

9

Each week PE publish their timetable for the week and their lunch activities. Below are a couple of examples of what they offer:

	PE Department After School Activities			
Day	Activity	Time	Location	
Monday	Gravitate Dance Club	3pm - 4.15pm	Dance Studio	
	Indoor Girls Cricket	3pm - 4.15pm	PHS/Gym	
	Basketball Training	3-4.15pm	Leisure Centre	
	GCSE PE and C National Sport Revision / Catch Up	3pm—4pm	Room 7	
ſuesday	Year 8-11 Girls Netball Training	3pm-4.15pm	Hard courts	
	Year 8 and 9 Dance Club	3pm—4.15pm	Dance Studio	
	Year 8 Futsal Competition @ Eaton Bank	12pm—5pm	Eaton Bank	
	Year 10 Football v Blue Coat (National Cup)	1.20pm—5pm	Blue Coat	
Wednesday	Netball Training Year 7 Only	3pm—4.15pm	Hard Courts	
	Year 7 Rugby Match (CHHS)	3pm—5.30pm	сння	
Thursday	Badminton Training—All Years	3pm—4.15pm	Leisure Centre	
	Year 7 Football v All Saints (National Cup)	1.20pm—5.30pm	Knowsley	
	Rugby Training—All Years	3-4.15pm	School Fields	
	Year 7 Dance Club	3pm—4.15pm	Dance Studio	
riday	Year 8 Football v QES (National Cup)	Leave 11am	Cumbria	
	Fitness Friday (AKE/FAC)	3pm - 4.15pm	PHS	

PHS PE Lunch Time Activities

Day	Activity	Time	Locatio
Day	Activity	Time	Locatio
Monday	Badminton (CME)	1.20pm—1.50pm	Leisure Centre
Tuesday	GIRLS Year 7, 8 and 9 Games Club (JLH)	1.20pm-1.50pm	Leisure Centre
	Leadership Club (CEW)	1.20pm-1.50pm	Leisure Centre
Wednesday	Indoor Cricket (MAH)	1.20pm—1.50pm	Leisure Centre
Thursday	Basketball (CME)	1.20pm-1.50pm	Leisure Centre

ACHIEVE

Extra Curricular Timetable 2019/20

Activity	Years	Time		
Monday				
Badminton	All	1:20-1:50		
ECO-School Group	All	1:20-1:50		
Creative Writing Club	7 to 9	1:20-1:50		
Gravitate Dance	All	3:00-4:00		
Netball Training	7&8	3:00-4:15		
Basketball Training	All	3:00-4:15		
Tuesday				
Games Club	7&8	1:20-1:50		
Dance Club - Year 9	9	3:00-4:00		
Football Training (Boys)	7 to 9	3:00-4:15		
Wednesday				
Indoor Cricket	All	1:20-1:50		
Youth Alpha Club	All	1:20-1:50		
PJS Choir	7 to 9	1:20-1:50		
Science Club - Year 7	7	3:10-4:10		
Netball Fixtures	All	3:00-5:30		
Thursday				
Basketball	All	1:20-1:50		
Pride youth Network	All	1:20-1:50		
Dance Club - Year 7	7	3:00-4:00		
Football Training (Girls)	All	3:00-4:15		
Rugby Training	All	3:00-4:15		
Badminton Practice	All	3:00-4:15		
Dress a Girl Around the World	All	3:00-4:30		
Concert Band	All	3:10-4:30		
Friday				
Indoor Football	7&8	1:20-1:50		
Music Tech Club	All	1:20-1:50		
Squashed Tomatoes Book Club	7 to 9	1:20-1:50		
String Orchestra	All	3:10-4:30		
Fitness Club	All	3:00-4:00		



CELEBRATE

INSPIRE

FAQ

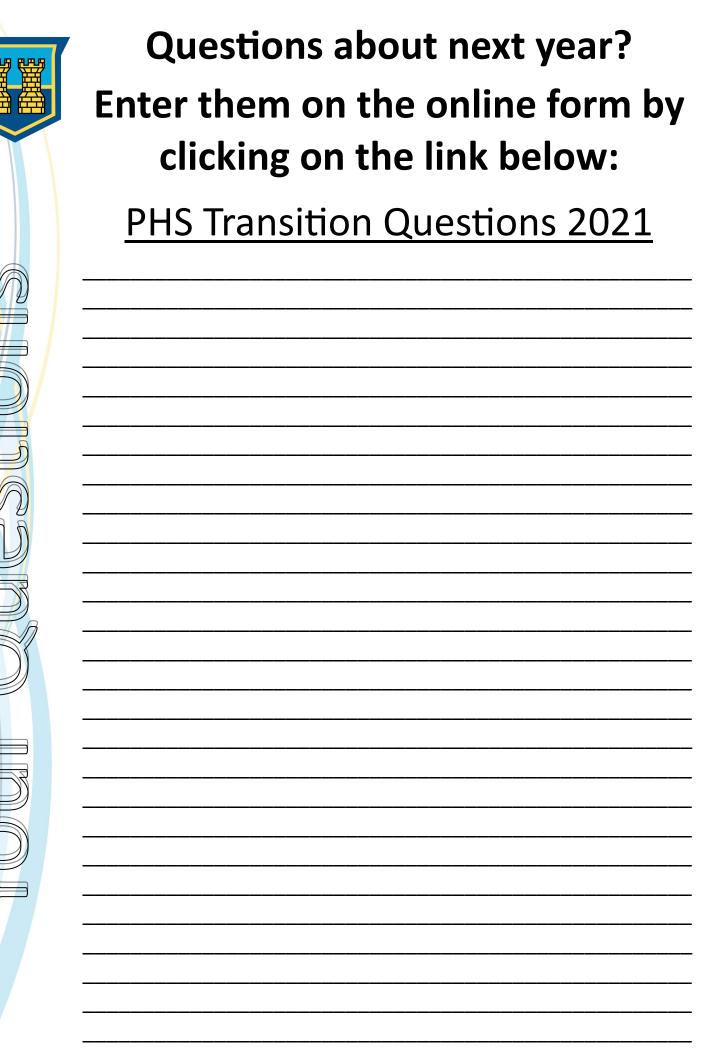
The following questions are asked frequently by Year 6 students:

- Q. What if I don't understand the work in a lesson?
- A. Don't be afraid of asking the teacher to explain again, you might not be on your own!
- Q. What if I arrive late to school?
- A. Go to reception and sign in giving your reason for being late. More information will be given on this in September.
- Q. How will I find out what homelearning I have?
- A. We use a website called Google Classroom where all of you homelearning is recorded, including some tasks that you complete on the computer. We will give you full instructions on how to access this and do the tasks.
- Q. What sorts of homelearning will I get and how long will it be?
- A. Each piece of homelearning should be no longer than 20 minutes and each subject will set the work based on your homlearning timetable. There will be a mixture of online and written work to be completed.
- Q. What if something goes missing in school?
- A. Once you have checked the obvious places then ask at to see if it has been handed in. Most items do turn up <u>if they are named.</u>
- Q. What if I forget my PE or Dance kit?
- A. Inform the teacher before the lesson and/or borrow some kit.
- Q. What if I have to leave school early for an appointment?
- A. Bring a note or appointment card. Tell your form tutor and the teachers of the lessons you are going to miss. Sign out at Reception. Make sure you catch up any work missed.
- Q. Who should I talk to if I have a problem?
- A. Find your Form Teacher, Miss Gyves, Mr Latch or any adult you feel comfortable speaking to and ask to talk through what is worrying you.
- Q. What if I get lost?
- A. Do not worry! Look for any adult to help and Sixth Formers are always looking to help out a Year 7. You just need to ask for directions. Your form will also have an older student linked to it for the first couple of weeks to help show you round in between lessons.
- Q. What do I do if I feel unwell?
- A. Speak to the teacher in your lesson and they will ask for someone to collect you and take you to the first aid room.



ou feel ying you. The always as. Your form of weeks to eone to collect CELEBRATE

INSPIRE



INSPIRE

0

ACHIEVE

Notes	

ACHIEVE